

Data Sheet

PLUS+1® Controllers MC012-110 and MC012-112



Mobile Machine Management

These general purpose modular housings, connectors, and control circuitry are designed as flexible, expandable, powerful, cost effective stand alone modules for smaller machined systems or as total machine management systems with intelligence in every node. These modules communicate with one another and other intelligent systems over a machine Controller Area Network (CAN) data bus.

Product Highlights

Both controllers employ a 32 bit Cortex-M3 Processor, providing the controllers with extremely fast single cycle processing speed, and 512K internal flash. The MC012-112 controller has an application key that enables the use of Danfoss developed GUIDE machine control solutions. The same GUIDE HWD file is used with all four controllers.

Application Development

PLUS+1° hardware modules have input or output pins that support multiple functions. Pins that support multiple input or output types are user-configurable using PLUS+1 GUIDE software. This Microsoft° Windows° based development environment features a user-friendly, field proven, icon-based graphical programming tool, application downloader, and service/diagnostic tool.

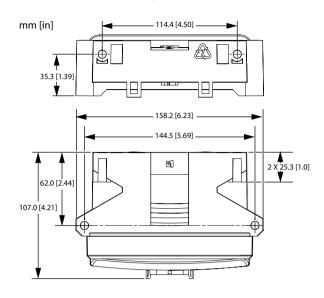
Features

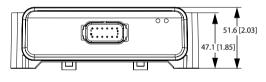
- User-programmable with PLUS+1 GUIDE (Graphical User Integrated Development Environment)
- ARM 32 bit Cortex-M3 running at 120 MHz
 - 12 bit analog-to-digital converter
- 16 bit timers/counters
- FRAM non-volatile memory
- 12 pin Deutsch® DTM connector
- 4 inputs
 - (3) universal (DIN/AIN/FreqIN/Rheo) that are user-defined as either:
 Analog: with configurable ranges
 0 to 5.25 Vdc (with over range protection) or 0 to 36 Vdc;
 Digital: pull up (5 Vdc), pull down (0 Vdc) or pull to center (2.5 Vdc);
 Frequency (timing): 1 Hz to 10 kHz
 Resistance: 0 to 10,000 ohm
 - (1) fixed range analog (AIN/CAN shield)
 0 to 5.25 Vdc or CAN shield pin

- 2 outputs
 - (2) universal (PWMOUT/DOUT/PVGOUT) that are user-defined as either: Digital: (3 A), configurable as source or sink;
 - *PWM*: (30 to 4000 Hz), configurable as open or closed loop with current control; *Analog voltage*: open loop PWM at 4000 Hz
 - Any PWMOUT/DOUT/PVGOUT can be used to provide reference power to one PVG valve
- 9 to 36 Vdc power supply, monitored internally
- 1 CAN 2.0 B port, the fixed range analog input can be configured as the shield pin
- Power supply for external sensors rated at 5 Vdc to 100 mA and regulated internally
- 2 LEDs under user control
- 3 mounting alternatives: stack, end, or side
- The MC012-112 controller contains the application key required to run Danfoss developed machine control application software
- CE compliant



Dimensions and Pin Assignments





• Caution

PCB damage may occur. All device power supply + pins must be connected to battery +.

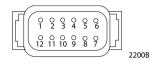
Caution

This device is not field serviceable. Opening the device housing will void the warranty.

Specifications

Supply voltage	9 to 36 Vdc	
Operating temperature (ambient)	-40°C to 70°C [-40°F to 158°F]	
Storage temperature	-40°C to 85°C [-40°F to 185°F]	
Programming temperature	-40°C to 70°C [-40°F to 158°F]	
IP rating (with mating connector attached)	IP 67	
EMI/ RFI rating	100 V/M	
Weight	0.40 kg [0.88 lb]	
Vibration	IEC 60068-2-64	
Shock	IEC 60068-2-27 test Ea	
Maximum current, sourcing	8 A	
Maximum current, sinking	8 A	

12 Pin Connector



Connector

Pin	Controller function
C1-P1	Power ground -
C1-P2	Power supply +
C1-P3	CAN+
C1-P4	CAN -
C1-P5	AIN/CAN shield
C1-P6	5 Vdc sensor power +
C1-P7	Sensor power ground -
C1-P8	DIN/AIN/FreqIN/Rheo
C1-P9	DIN/AIN/FreqIN/Rheo
C1-P10	DIN/AIN/FreqIN/Rheo
C1-P11	PWMOUT/DOUT/PVGOUT
C1-P12	PWMOUT/DOUT/PVGOUT

Use care when wiring mating connector. Above pinouts are for device pins.

Ordering Information

MC012-110 part number	11130915
MC012-112 part number	11130916

Related product	Danfoss part n	Danfoss part numbers	
CG150 CAN/USB Gateway	10104136	10104136	
Deutsch® mating connector bag assembly	10102025 (16 to 20 AWG)	10100944 (20 to 24 AWG)	
PLUS+1 GUIDE single user license	10101000		

Danfoss product literature are on line at: www.danfoss.com

Danfoss Power Solutions (US) Company 2800 East 13th Street Ames, IA 50010, USA Phone: +1 515 239 6000 Danfoss Power Solutions GmbH & Co. OHG Krokamp 35 D-24539 Neumünster, Germany Phone: +49 4321 871 0 **Danfoss Power Solutions ApS**Nordborgvej 81
DK-6430 Nordborg, Denmark
Phone: +45 7488 2222

Danfoss Power Solutions Trading (Shanghai) Co. Ltd. Building #22, No. 1000 Jin Hai Rd Jin Qiao, Pudong New District Shanghai, China 201206 Phone: +86 21 3418 5200

Danfoss can accept no responsibility for possible errors in catalogues, brochures and other printed material. Danfoss reserves the right to alter its products without notice. This also applies to products already on order provided that such alterations can be made without changes being necessary in specifications already agreed.

All trademarks in this material are property of the respective companies. Danfoss and the Danfoss logotype are trademarks of Danfoss A/S. All rights reserved.